

CONTENTS

MB-00 COVER PAGE

MB-01 MACHINE DIMENSIONS MB-02 SCHEMATIC DIAGRAM

MB-03 TYPICAL LAYOUT - ESPRESSO MODULE MB-04 TYPICAL LAYOUT - STEAM MODULE

MB-05 TYPICAL LAYOUT - STEAM MODULE

MB-05 TYPICAL LAYOUT - POUR OVER MODULE

MB-06 TYPICAL SECTIONS

MB-07 TYPICAL MODBAR CONFIGURATION 1
MB-08 TYPICAL MODBAR CONFIGURATION 2
MB-09 TYPICAL MODBAR CONFIGURATION 3

MB-10 BENCH SETOUT - ESPRESSO
MB-11 BENCH SETOUT - STEAM
MB-12 BENCH SETOUT - POUR OVER

MB-13 TYPICAL DETAILS

NOTE:

UNLESS NOTED OTHERWISE, ALL DIMENSIONS ARE IN MILLIMETERS. ANY ERRORS, DISCREPANCIES, OMISSIONS IN THE DRAWINGS, NOTATIONS OR DIMENSIONS SHALL BE IMMEDIATELY REPORTED TO MODBAR FOR CLARIFICATION PRIOR TO WORKS COMMENCING. DO NOT SCALE FROM DRAWINGS.

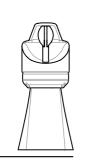
MODBAR IS NOT RESPONSIBLE FOR COUNTER AND FURNITURE DIMENSIONS, THEIR STRUCTURAL PROPERTIES, HOLE DRILLING, LOCATION OF HARDWARE FIXTURES AND FITTINGS, OR ANYTHING ELSE EXCEPT THE EQUIPMENT PROVIDED. THE CUSTOMER IS SOLELY RESPONSIBLE FOR ANY ELEMENTS NOT SOLD TOGETHER WITH THE MODBAR EQUIPMENT. AN ADEQUATE ELECTRICAL AND HYDRAULIC SYSTEM SHALL ALSO BE PROVIDED PRIOR TO INSTALLATION.

COPYRIGHT ON THIS DRAWING IS RETAINED TO MODBAR®.

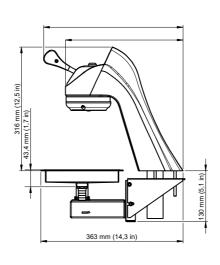


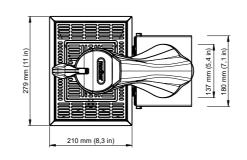
TITLE:
DRAWING NUMBER:
SCALE:
ISSUE:

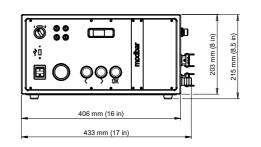
MODBAR PRE-INSTALLATION DIAGRAMS NTS@A3

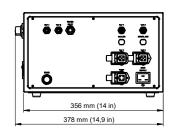


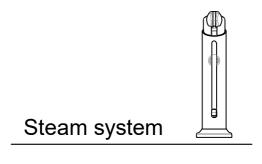
Modbar Espresso AV system

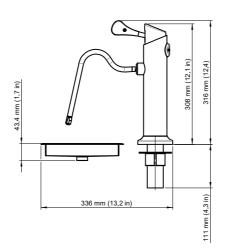


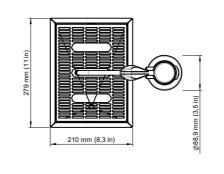


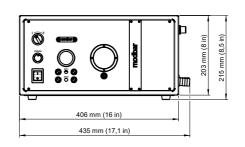


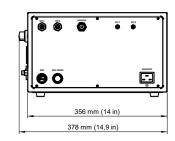


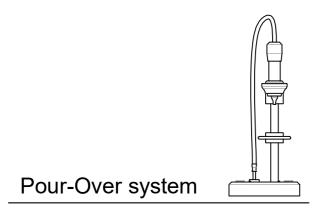


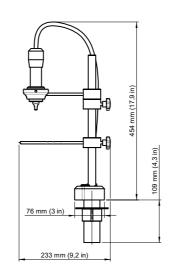


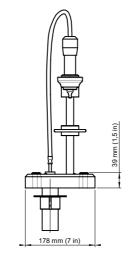


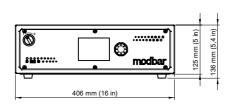


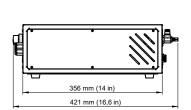








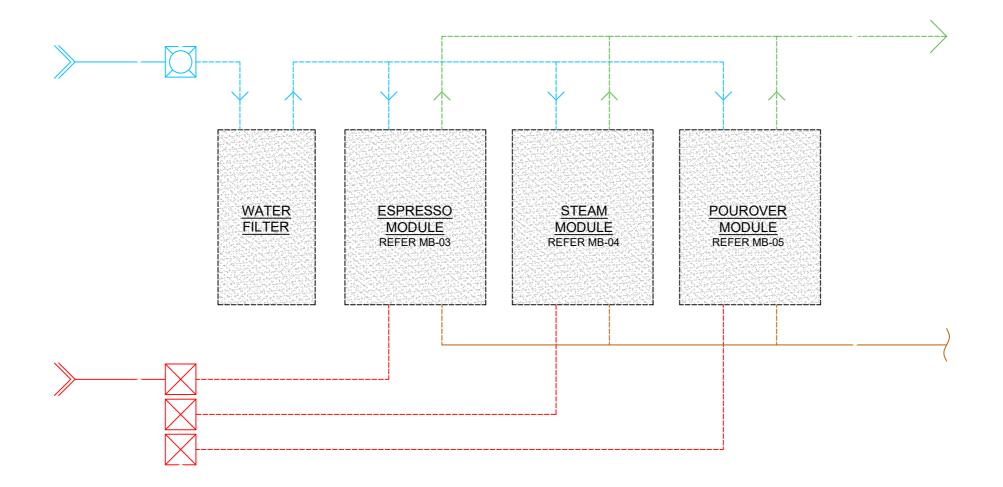




THE EQUIPMENT PROVIDED. THE CUSTOMER IS SOLELY RESPONSIBLE FOR ANY ELEMENTS NOT SOLD TOGETHER WITH THE MODBAR EQUIPMENT. AN ADEQUATE ELECTRICAL AND HYDRAULIC SYSTEM SHALL ALSO BE PROVIDED PRIOR TO INSTALLATION. COPYRIGHT ON THIS DRAWING IS RETAINED TO MODBAR*.







LEGEND

JOINERY (BY VENDOR)



MODBAR MODULE CLEARANCE ZONE

POWER FEED

WATER FEED

WASTE OUTLET

ESPRESSO, STEAM + HOT WATER OUTPUT



FINISHED FLOOR LEVEL

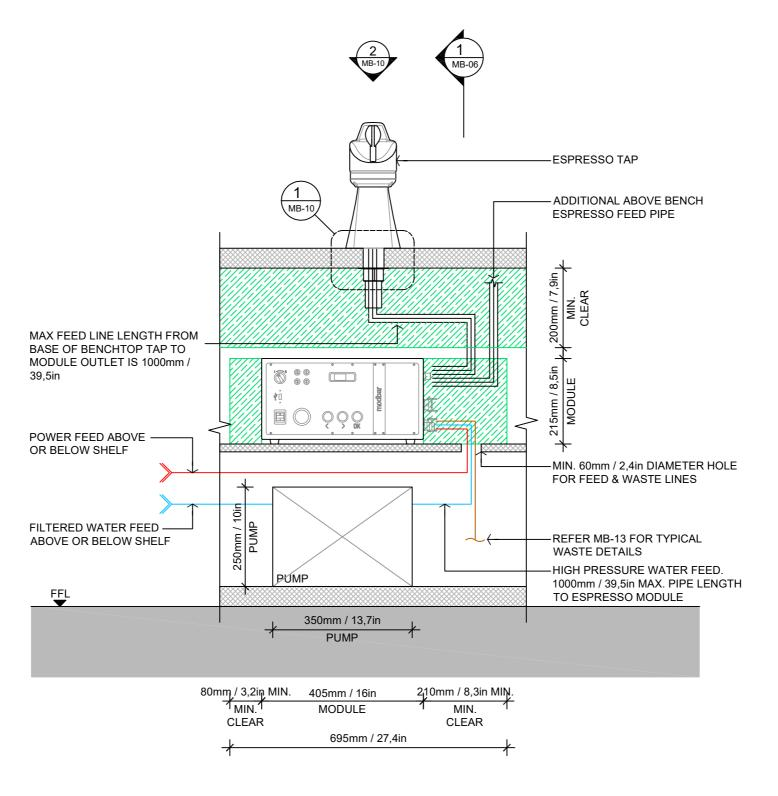


BENCH PENETRATION (BY VENDOR)

NOTE:

- 1. 'VENDOR' REFERS TO
 EQUIPMENT/SERVICES TO BE SUPPLIED
 PRIOR TO INSTALLATION OF MODBAR.
 DESIGNERS, CONTRACTORS,
 LANDLORDS AND OWNERS ARE TO
 COORDINATE THESE SERVICES
- 2. DASHED LINES INDICATE EQUIPMENT THAT MODBAR/INSTALLER WILL INCLUDE IN THE INSTALLATION
- 3. THE VENDOR IS RESPONSIBLE FOR PROVIDING ALL ITEMS IN SOLID OR OTHERWISE NOTED

TYP. LAYOUT - ESPRESSO MODULE 1:10@A3



LEGEND

JOINERY (BY VENDOR)



MODBAR MODULE CLEARANCE ZONE



POWER FEED



WATER FEED

WASTE OUTLET



ESPRESSO, STEAM + HOT WATER OUTPUT



FINISHED FLOOR LEVEL



BENCH PENETRATION (BY VENDOR)

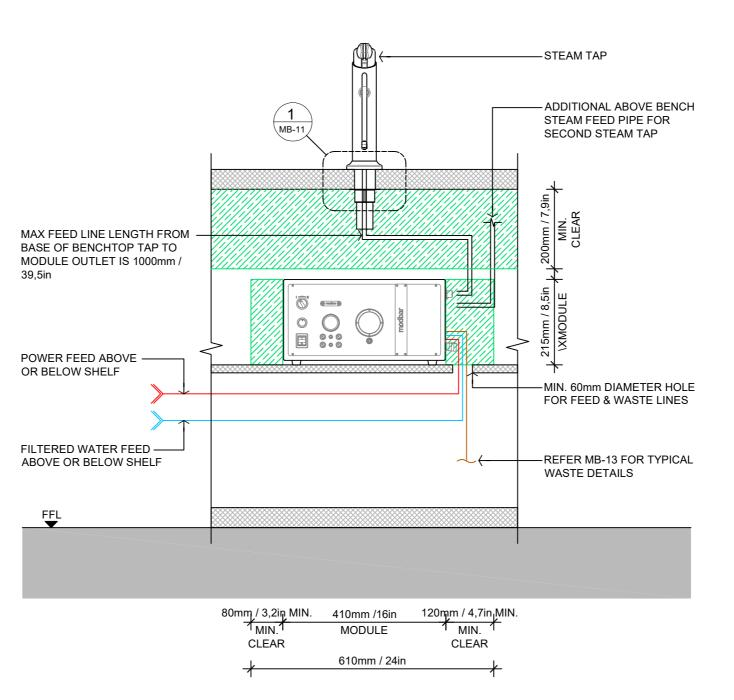
MODBAR IS NOT RESPONSIBLE FOR COUNTER AND FURNITURE DIMENSIONS, THEIR STRUCTURAL PROPERTIES, HOLE DRILLING, LOCATION OF HARDWARE FIXTURES AND FITTINGS, OR ANYTHING ELSE EX THE CUSTOMER IS SOLELY RESPONSIBLE FOR ANY ELEMENTS NOT SOLD TOGETHER WITH THE MODBAR EQUIPMENT. AN ADEQUATE ELECTRICAL AND HYDRAULIC SYSTEM SHALL ALSO BE PROVIDED PRIOR TO INSTALLATION. COPYRIGHT ON THIS DRAWING IS RETAINED TO MODBAR*.



JANUARY 2024

TYP. LAYOUT - STEAM MODULE 1:10@A3





UNLESS NOTED OTHERWISE, ALL DIMENSIONS ARE IN MILLIMETERS. ANY ERRORS, DISCREPANCIES, OMISSIONS IN THE DRAWINGS, NOTATIONS OR DIMENSIONS SHALL BE IMMEDIATELY REPORTED TO MODBAR FOR CLARIFICATION PRIOR TO WORKS COMMENCING. DO NOT SCALE FROM DRAWINGS.
MODBAR IS NOT RESPONSIBLE FOR COUNTER AND FURNITURE DIMENSIONS, THEIR STRUCTURAL PROPERTIES, HOLE DRILLING, LOCATION OF HARDWARE FIXTURES AND FITTINGS, OR ANYTHING ELSE EXCEPT

THE EQUIPMENT PROVIDED. THE CUSTOMER IS SOLELY RESPONSIBLE FOR ANY ELEMENTS NOT SOLD TOGETHER WITH THE MODBAR EQUIPMENT. AN ADEQUATE ELECTRICAL AND HYDRAULIC SYSTEM SHALL ALSO BE PROVIDED PRIOR TO INSTALLATION. COPYRIGHT ON THIS DRAWING IS RETAINED TO MODBAR®.



TITLE: DRAWING NUMBER: SCALE: ISSUE:

TYPICAL LAYOUT - STEAM MODULE MB-04 1:10@A3 JANUARY 2024

LEGEND

MODBAR MODULE **CLEARANCE ZONE**

JOINERY (BY VENDOR)

POWER FEED

WATER FEED

WASTE OUTLET

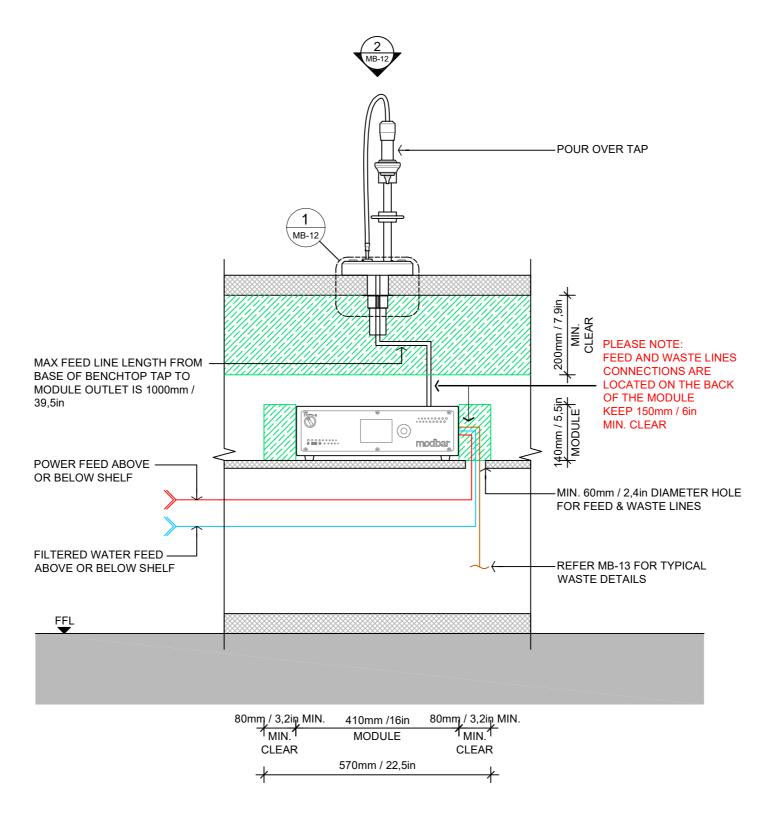
ESPRESSO, STEAM + HOT WATER OUTPUT

FINISHED FLOOR LEVEL

BENCH PENETRATION

(BY VENDOR)

TYP. LAYOUT - POUR OVER MODULE 1:10@A3



LEGEND

JOINERY (BY VENDOR)



MODBAR MODULE CLEARANCE ZONE



POWER FEED



WATER FEED

WASTE OUTLET

WATER OUTPUT



ESPRESSO, STEAM + HOT



FINISHED FLOOR LEVEL



BENCH PENETRATION (BY VENDOR)

MODBAR IS NOT RESPONSIBLE FOR COUNTER AND FURNITURE DIMENSIONS, THEIR STRUCTURAL PROPERTIES, HOLE DRILLING, LOCATION OF HARDWARE FIXTURES AND FITTINGS, OR ANYTHING ELSE EXIT THE EQUIPMENT PROVIDED. THE CUSTOMER IS SOLELY RESPONSIBLE FOR ANY ELEMENTS NOT SOLD TOGETHER WITH THE MODBAR EQUIPMENT. AN ADEQUATE ELECTRICAL AND HYDRAULIC SYSTEM SHALL ALSO BE PROVIDED PRIOR TO INSTALLATION. COPYRIGHT ON THIS DRAWING IS RETAINED TO MODBAR*.



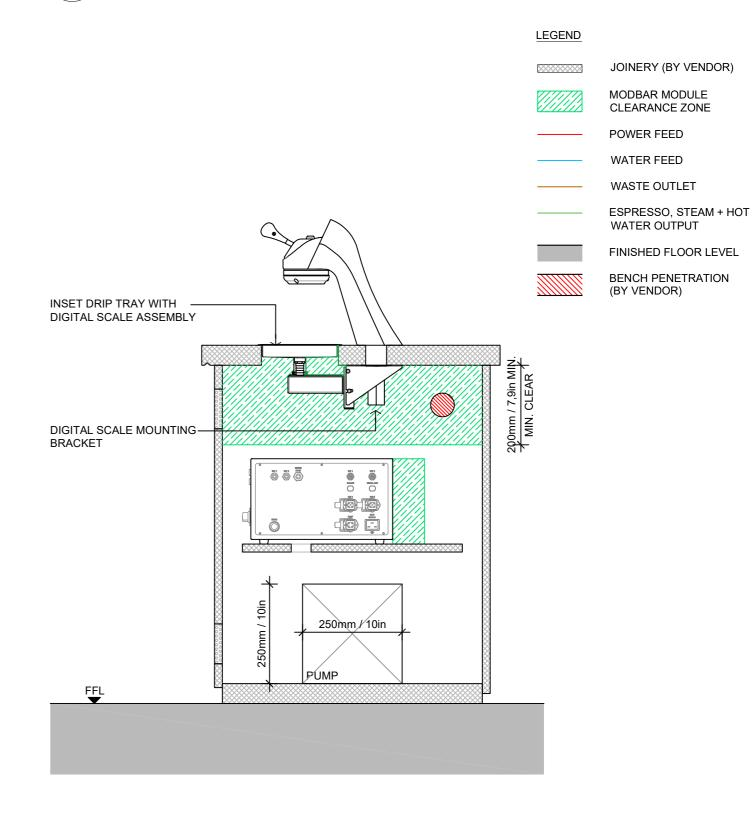


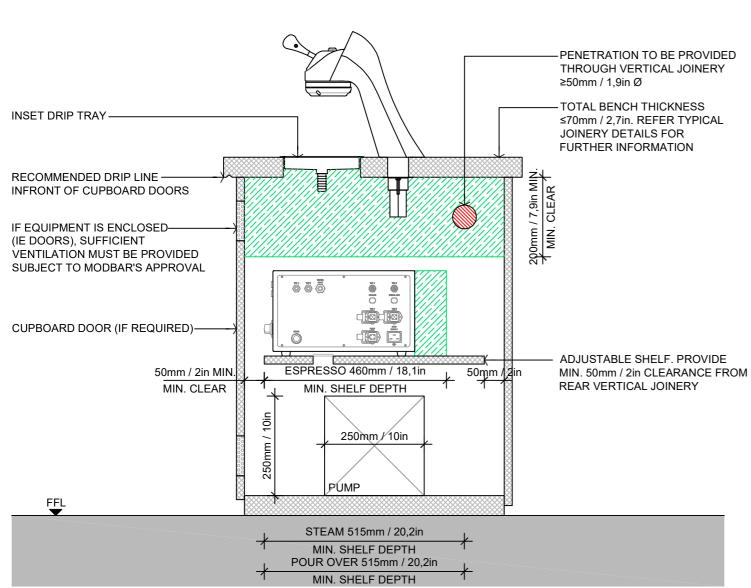
TYP. SECTION - AV ESPRESSO MODULE 1:10@A3

1 MB-03

TYP. SECTION - ABR ESPRESSO MODULE (DIG. SCALES)

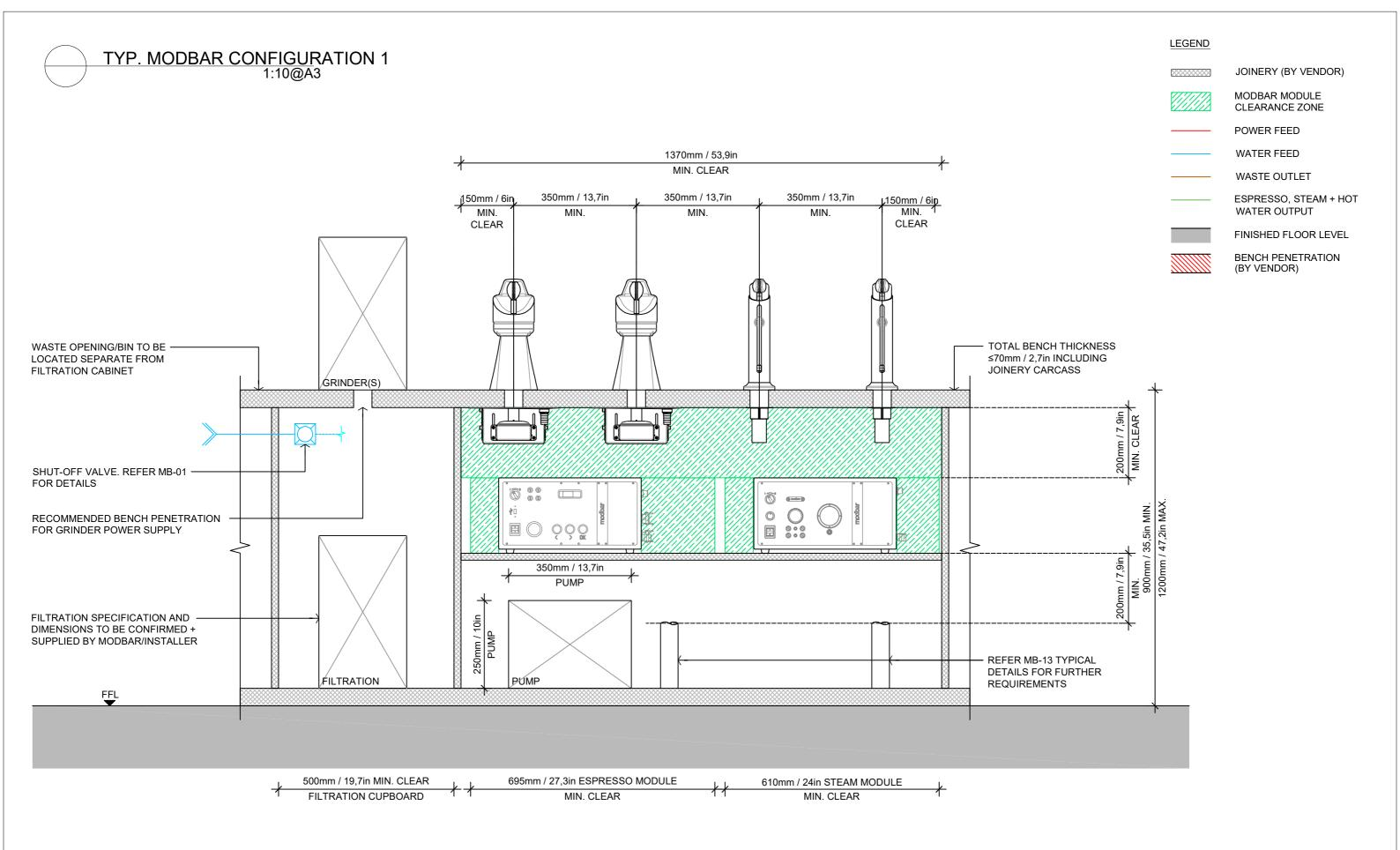
1:10@A3





MODBAR IS NOT RESPONSIBLE FOR COUNTER AND FURNITURE DIMENSIONS, THEIR STRUCTURAL PROPERTIES, HOLE DRILLING, LOCATION OF HARDWARE FIXTURES AND FITTINGS, OR ANYTHING ELSE E.
THE EQUIPMENT PROVIDED. THE CUSTOMER IS SOLELY RESPONSIBLE FOR ANY ELEMENTS NOT SOLD TOGETHER WITH THE MODBAR EQUIPMENT. AN ADEQUATE ELECTRICAL AND HYDRAULIC SYSTEM
SHALL ALSO BE PROVIDED PRIOR TO INSTALLATION. COPYRIGHT ON THIS DRAWING IS RETAINED TO MODBAR*.



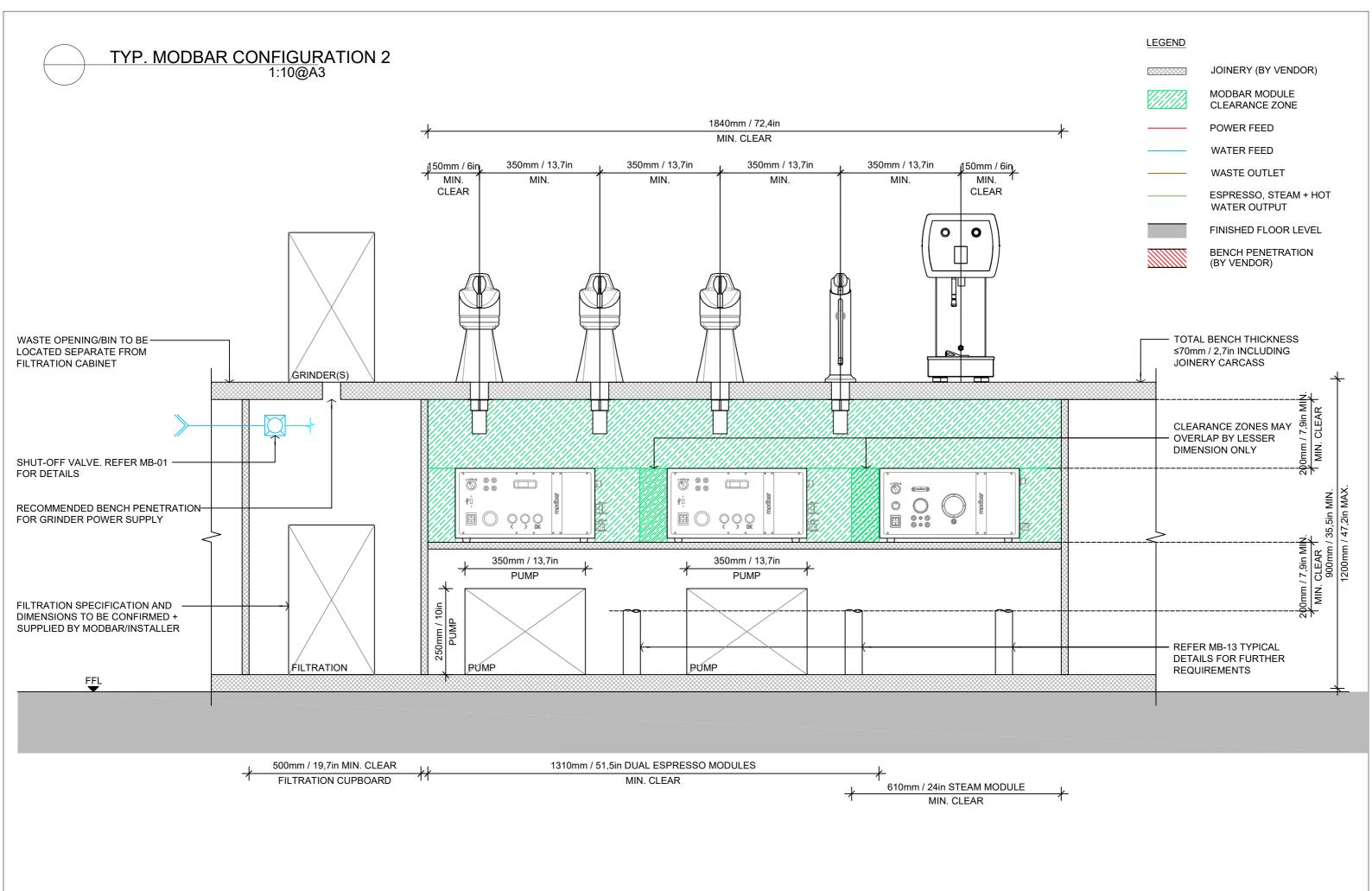




UNLESS NOTED OTHERWISE, ALL DIMENSIONS ARE IN MILLIMETERS. ANY ERRORS, DISCREPANCIES, OMISSIONS IN THE DRAWINGS, NOTATIONS OR DIMENSIONS SHALL BE IMMEDIATELY REPORTED TO MODBAR FOR CLARIFICATION PRIOR TO WORKS COMMENCING, DO NOT SCALE FROM DRAWINGS.

MODBAR IS NOT RESPONSIBLE FOR COUNTER AND FURNITURE DIMENSIONS, THEIR STRUCTURAL PROPERTIES, HOLE DRILLING, LOCATION OF HARDWARE FIXTURES AND FITTINGS, OR ANYTHING ELSE EXCEPT THE EQUIPMENT PROVIDED. THE CUSTOMER IS SOLELY RESPONSIBLE FOR ANY ELEMENTS NOT SOLD TOGETHER WITH THE MODBAR EQUIPMENT. AN ADEQUATE ELECTRICAL AND HYDRAULIC SYSTEM SHALL ALSO BE PROVIDED PRIOR TO INSTALLATION. COPYRIGHT ON THIS DRAWING IS RETAINED TO MODBAR*.





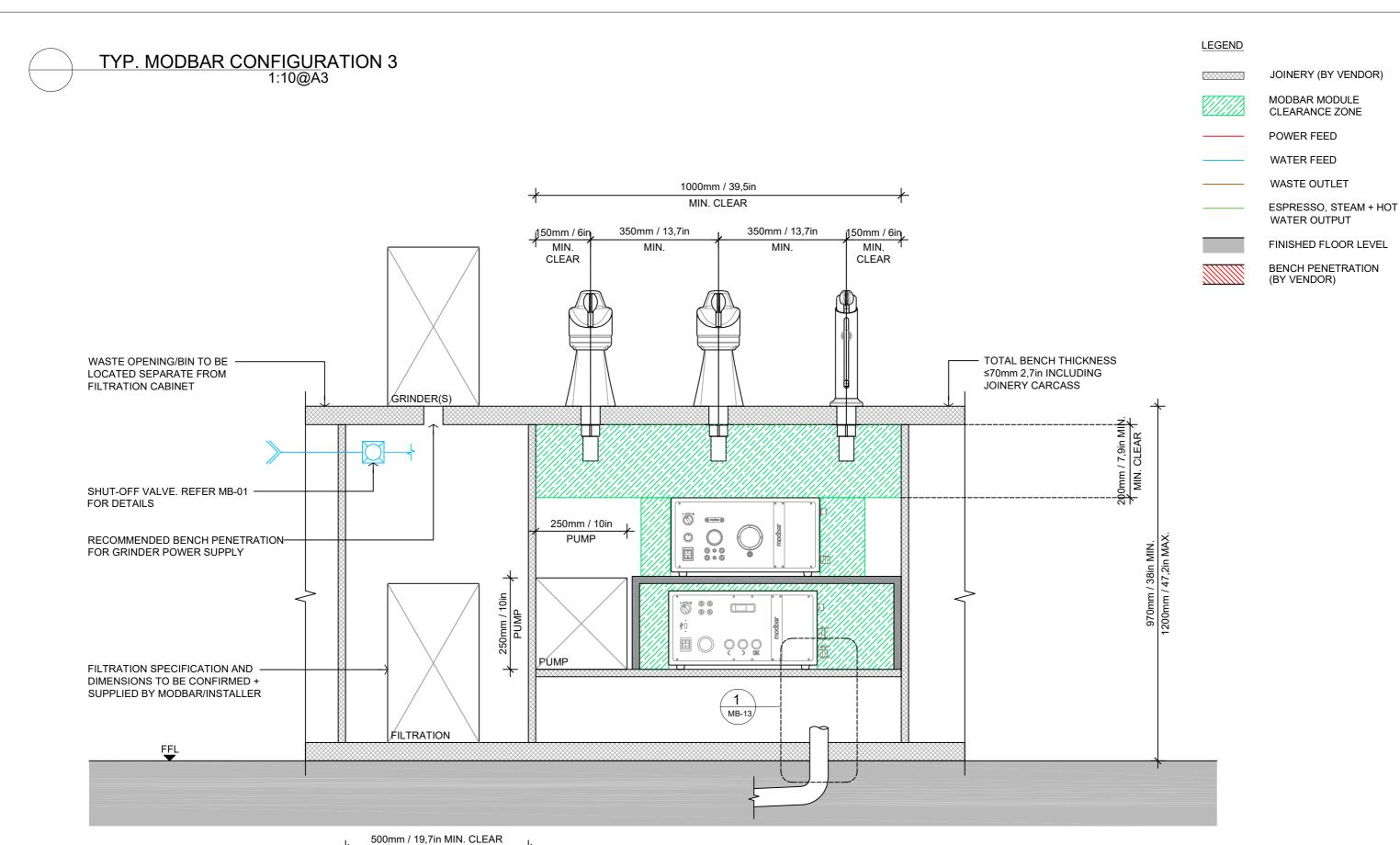
UNLESS NOTED OTHERWISE, ALL DIMENSIONS ARE IN MILLIMETERS. ANY ERRORS, DISCREPANCIES, OMISSIONS IN THE DRAWINGS, NOTATIONS OR DIMENSIONS SHALL BE IMMEDIATELY REPORTED TO MODBAR FOR CLARIFICATION PRIOR TO WORKS COMMENCING. DO NOT SCALE FROM DRAWINGS.
MODBAR IS NOT RESPONSIBLE FOR COUNTER AND FUTRITURE DIMENSIONS, THEIR STRUCTURAL PROPERTIES, HOLE DRILLING, LOCATION OF HARDWARE FIXTURES AND FITTINGS, OR ANYTHING ELSE EXCEPT

THE EQUIPMENT PROVIDED. THE CUSTOMER IS SOLELY RESPONSIBLE FOR ANY ELEMENTS NOT SOLD TOGETHER WITH THE MODBAR EQUIPMENT. AN ADEQUATE ELECTRICAL AND HYDRAULIC SYSTEM SHALL ALSO BE PROVIDED PRIOR TO INSTALLATION. COPYRIGHT ON THIS DRAWING IS RETAINED TO MODBAR*.



TITLE: DRAWING NUMBER: SCALE: ISSUE:

TYPICAL MODBAR CONFIGURATION 2 MB-08



UNLESS NOTED OTHERWISE, ALL DIMENSIONS ARE IN MILLIMETERS. ANY ERRORS, DISCREPANCIES, OMISSIONS IN THE DRAWINGS, NOTATIONS OR DIMENSIONS SHALL BE IMMEDIATELY REPORTED TO MODBAR FOR CLARIFICATION PRIOR TO WORKS COMMENCING. DO NOT SCALE FROM DRAWINGS.
MODBAR IS NOT RESPONSIBLE FOR COUNTER AND FUTRITURE DIMENSIONS, THEIR STRUCTURAL PROPERTIES, HOLE DRILLING, LOCATION OF HARDWARE FIXTURES AND FITTINGS, OR ANYTHING ELSE EXCEPT THE EQUIPMENT PROVIDED. THE CUSTOMER IS SOLELY RESPONSIBLE FOR ANY ELEMENTS NOT SOLD TOGETHER WITH THE MODBAR EQUIPMENT. AN ADEQUATE ELECTRICAL AND HYDRAULIC SYSTEM SHALL ALSO BE PROVIDED PRIOR TO INSTALLATION. COPYRIGHT ON THIS DRAWING IS RETAINED TO MODBAR®.

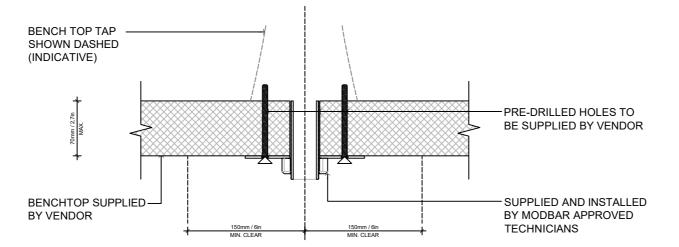
FILTRATION CUPBOARD

modbar

SCALE: ISSUE:

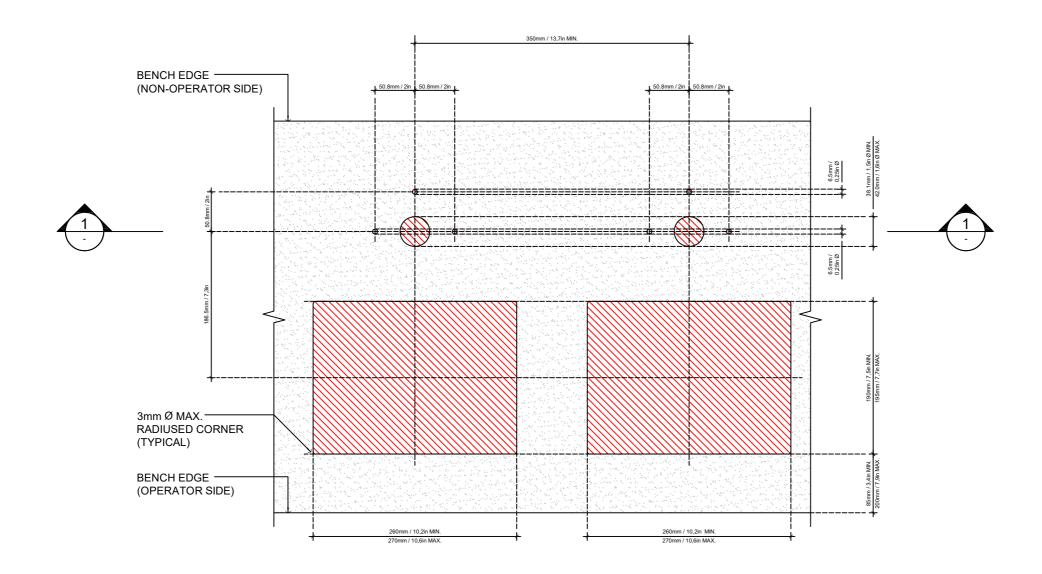


SECTION - BENCH PENETRATION ESPRESSO AV DETAIL 1:5@A3





PLAN - BENCH PENETRATION ESPRESSO AV DETAIL 1:5@A3



NOTE:

UNLESS NOTED OTHERWISE, ALL DIMENSIONS ARE IN MILLIMETERS. ANY ERRORS, DISCREPANCIES, OMISSIONS IN THE DRAWINGS, NOTATIONS OR DIMENSIONS SHALL BE IMMEDIATELY REPORTED TO MODBAR FOR CLARIFICATION PRIOR TO WORKS COMMENCING. DO NOT SCALE FROM DRAWINGS.
MODBAR IS NOT RESPONSIBLE FOR COUNTER AND FURNITURE DIMENSIONS, THEIR STRUCTURAL PROPERTIES, HOLE DRILLING, LOCATION OF HARDWARE FIXTURES AND FITTINGS, OR ANYTHING ELSE EXCEPT

MODBAR IS NOT RESPONSIBLE FOR COUNTER AND FURNITURE DIMENSIONS, THEIR STRUCTURAL PROPERTIES, HOLE DRILLING, LOCATION OF HARDWARE FIXTURES AND FITTINGS, OR ANYTHING ELSE EXCEPT THE EQUIPMENT PROVIDED. THE CUSTOMER IS SOLELY RESPONSIBLE FOR ANY ELEMENTS NOT SOLD TOGETHER WITH THE MODBAR EQUIPMENT. AN ADEQUATE ELECTRICAL AND HYDRAULIC SYSTEM SHALL ALSO BE PROVIDED PRIOR TO INSTALLATION. COPYRIGHT ON THIS DRAWING IS RETAINED TO MODBAR*.



TITLE: DRAWING NUMBER: SCALE: ISSUE: BENCH SETOUT: ESPRESSO MB-10 1:5@A3 JANUARY 2024

WATER FEED

POWER FEED

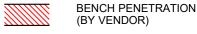
MODBAR MODULE CLEARANCE ZONE

WASTE OUTLET

ESPRESSO, STEAM + HOT WATER OUTPUT

JOINERY (BY VENDOR)

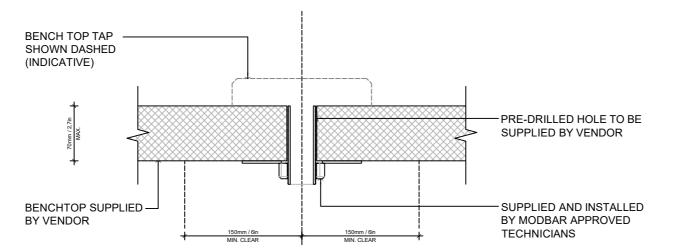
FINISHED FLOOR LEVEL



LEGEND

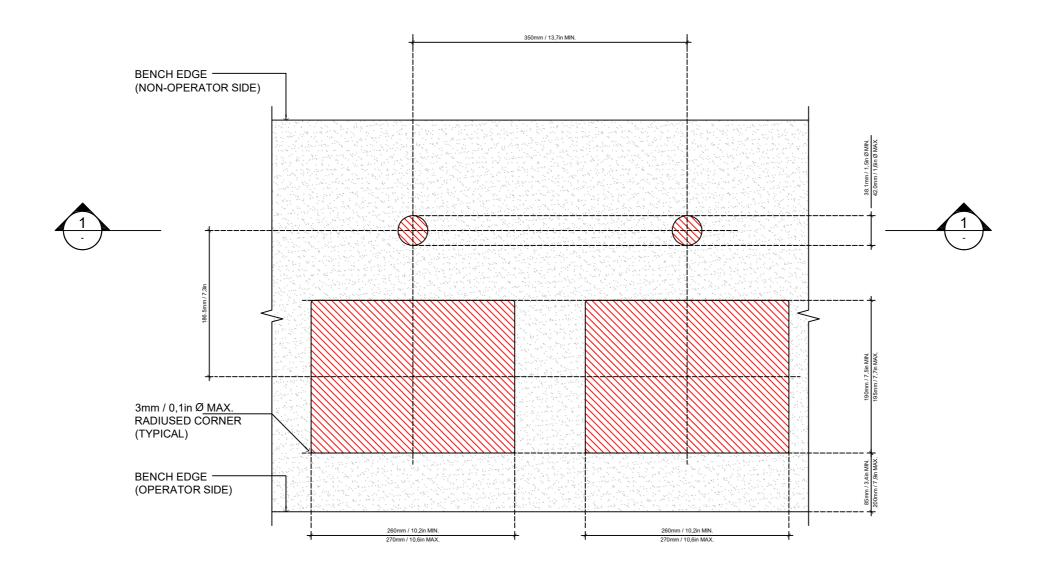


SECTION - BENCH PENETRATION STEAM DETAIL 1:5@A3



2 MB-04

PLAN - BENCH PENETRATION STEAM DETAIL 1:5@A3



IOTE:

UNLESS NOTED OTHERWISE, ALL DIMENSIONS ARE IN MILLIMETERS. ANY ERRORS, DISCREPANCIES, OMISSIONS IN THE DRAWINGS, NOTATIONS OR DIMENSIONS SHALL BE IMMEDIATELY REPORTED TO MODBAR FOR CLARIFICATION PRIOR TO WORKS COMMENCING. DO NOT SCALE FROM DRAWINGS.
MODBAR IS NOT RESPONSIBLE FOR COUNTER AND FURNITURE DIMENSIONS, THEIR STRUCTURAL PROPERTIES, HOLE DRILLING, LOCATION OF HARDWARE FIXTURES AND FITTINGS, OR ANYTHING ELSE EXCEPT THE EQUIPMENT PROVIDED. THE CUSTOMER IS SOLELY RESPONSIBLE FOR ANY ELEMENTS NOT SOLD TOGETHER WITH THE MODBAR EQUIPMENT. AN ADEQUATE ELECTRICAL AND HYDRAULIC SYSTEM SHALL ALSO BE PROVIDED PRIOR TO INSTALLATION. COPYRIGHT ON THIS DRAWING IS RETAINED TO MODBAR®.

modba

TITLE: DRAWING NUMBER: SCALE: ISSUE: BENCH DETAIL: STEAM MB-11 1:5@A3 JANUARY 2024

JOINERY (BY VENDOR)

LEGEND

MODBAR MODULE CLEARANCE ZONE

POWER FEED

WATER FEED

WASTE OUTLET

ESPRESSO, STEAM + HOT WATER OUTPUT

FINISHED FLOOR LEVEL

BENCH PENETRATION (BY VENDOR)



SECTION - BENCH PENETRATION POUR-OVER DETAIL 1:5@A3



LEGEND

JOINERY (BY VENDOR)



MODBAR MODULE **CLEARANCE ZONE**

POWER FEED

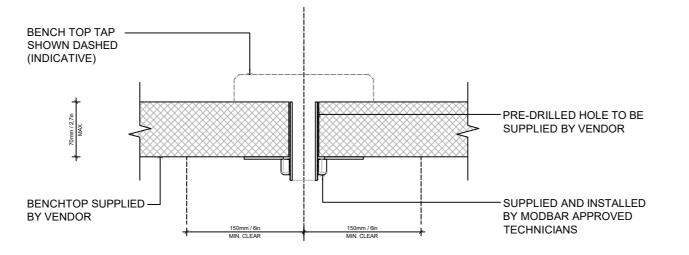
WATER FEED

WASTE OUTLET

ESPRESSO, STEAM + HOT WATER OUTPUT

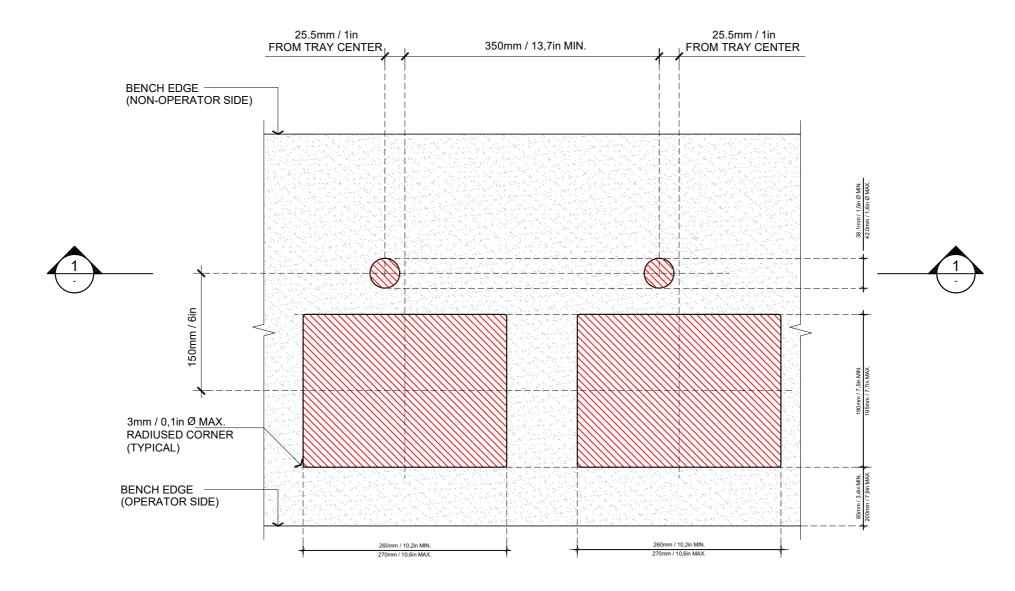
FINISHED FLOOR LEVEL

BENCH PENETRATION (BY VENDOR)





PLAN - BENCH PENETRATION POUR-OVER DETAIL 1:5@A3



THE EQUIPMENT PROVIDED. THE CUSTOMER IS SOLELY RESPONSIBLE FOR ANY ELEMENTS NOT SOLD TOGETHER WITH THE MODBAR EQUIPMENT. AN ADEQUATE ELECTRICAL AND HYDRAULIC SYSTEM SHALL ALSO BE PROVIDED PRIOR TO INSTALLATION. COPYRIGHT ON THIS DRAWING IS RETAINED TO MODBAR®.



TITLE: DRAWING NUMBER: SCALE: ISSUE:

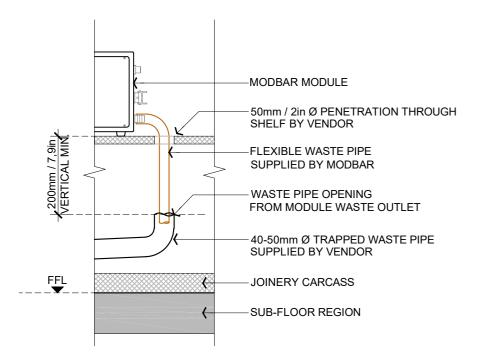
BENCH DETAIL: POUR OVER MB-12 1:5@A3 JANUARY 2024

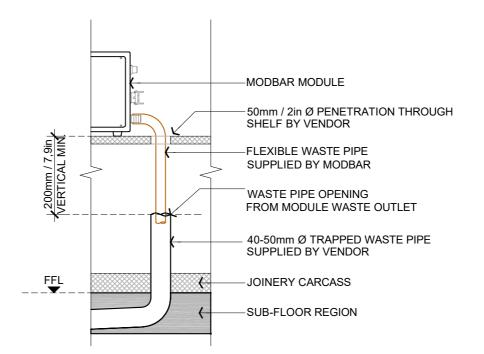


SECTION DETAIL - WASTE OUTLET OPT. 1 1:10@A3

1 MB-09

SECTION DETAIL - WASTE OUTLET OPT. 2 1:10@A3





LEGEND

JOINERY (BY VENDOR)



MODBAR MODULE CLEARANCE ZONE



POWER FEED



WATER FEED



WASTE OUTLET



ESPRESSO, STEAM + HOT WATER OUTPUT



FINISHED FLOOR LEVEL
BENCH PENETRATION



(BY VENDOR)

NOTE:

- 1. 1 WASTE PIPE OUTLET PER MODBAR MODULE REQUIRED
- 2. VENDOR TO MAKE ALLOWANCE FOR ACCESS TO WASTE PIPE/TRAPS/PITS FOR REGULAR CLEANING AND MAINTENANCE
- VENDOR TO ALLOW SUFFICIENT WASTE PIPE FALL TO ALL RELEVANT CODES/STANDARDS

MODBAR IS NOT RESPONSIBLE FOR COUNTER AND FURNITURE DIMENSIONS, THEIR STRUCTURAL PROPERTIES, HOLE DRILLING, LOCATION OF HARDWARE FIXTURES AND FITTINGS, OR ANYTHING ELSE EXEMPTED THE EQUIPMENT PROVIDED. THE CUSTOMER IS SOLELY RESPONSIBLE FOR ANY ELEMENTS NOT SOLD TOGETHER WITH THE MODBAR EQUIPMENT. AN ADEQUATE ELECTRICAL AND HYDRAULIC SYSTEM SHALL ALSO BE PROVIDED PRIOR TO INSTALLATION. COPYRIGHT ON THIS DRAWING IS RETAINED TO MODBAR*.

